

Expertise Applied | Answers Delivered

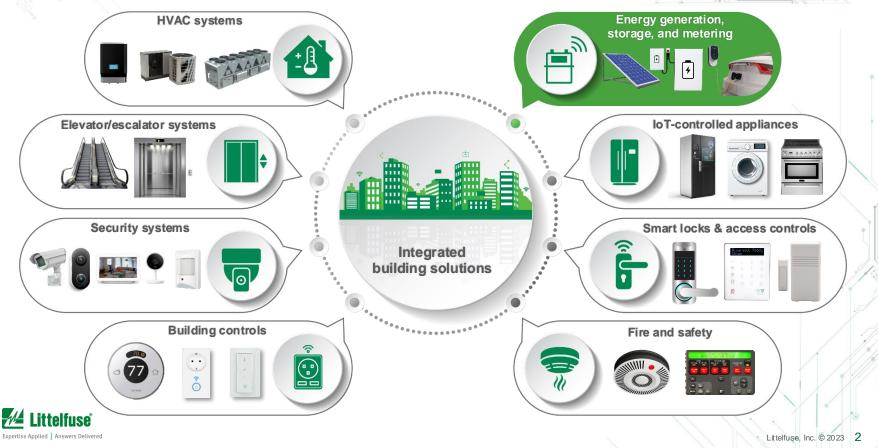




Users must independently evaluate the suitability of and test each product selected for their own specific applications. It is the User's sole responsibility to determine fitness for a particular system or use based on their own performance criteria, conditions, specific application, compatibility with other parts, and environmental conditions. Users must independently provide appropriate design and operating safeguards to minimize any risks associated with their applications and products. Littelfuse products are not designed for, and may not be used in, all applications. Read complete Disclaimer Notice at <u>littelfuse.com/disclaimer-electronics</u>.

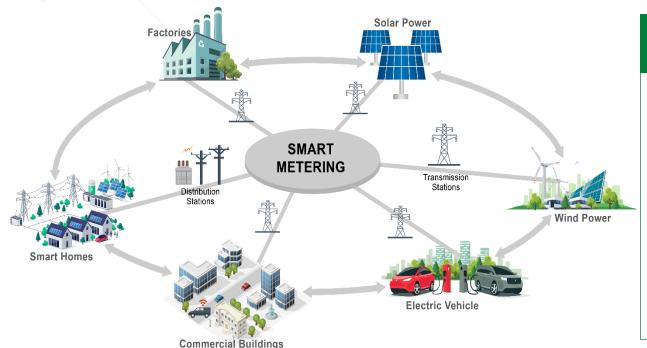
REV1023

Buildings are evolving into networks of electric and electronic systems to help reach net-zero goals



ि गणाण

Smart meters-key to advanced energy management



Littelfuse: Key know-how to help customers implement more reliable and safer smart meters

- Electric transients and overcurrent protection
- Anti-tamper solutions
- Flow measurement devices
- Low power consumption sensors
- Load switching and energy pulse out
- Over-temp detection and temperature measurement
- Power management
- Button inputs and controls

Littelfuse can help with cross-functional system-level expertise and application testing



Market trends of smart meters

Market trends and drivers

A total of 160 million smart meters were installed globally in 2021; 125 million electricity meters and 35 million gas or water meters

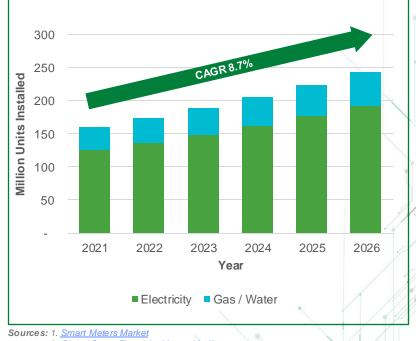
65% of all smart meters are installed in the Asia region, 20% in Europe, and 15% in the Americas

Major benefits of smart meters include detecting leakages, eliminating costly manual readings by municipality personnel, and detecting theft

The transition from gas and oil to electricity for heating, cooking, and transportation is accelerating the deployment of electricity meters

In the United States, Canada, and some countries of Europe, the first-generation smart meters are starting to reach their end of life. Replacement installations expected over the next several years.

Smart meters installed worldwide annually



2. Global Smart Electricity Meters Market

3. Internal marketing estimates

Smart electricity meter

Anti-tamper Reed Switch, TMR, Detect Switch



2 Metrology System Unit MOV, Fuse, TVS Diode, eFuse, SiC MOSFET, PPTC, NTC



Acronyms: TMR: tunneling magnetoresistive MOV: metal oxide varistor TVS: transient-voltage suppression SiC: silicon carbide PPTC: polymeric positive temperature coefficient NTC: negative temperature coefficient SSR: solid state relay



Communication Interface TVS Diode Array, SIDACtor[®], Opto-isolator

3

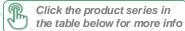


4 I/O Protection and Control SSR, Fuse, TVS Diode, MOV, Tactile Switch

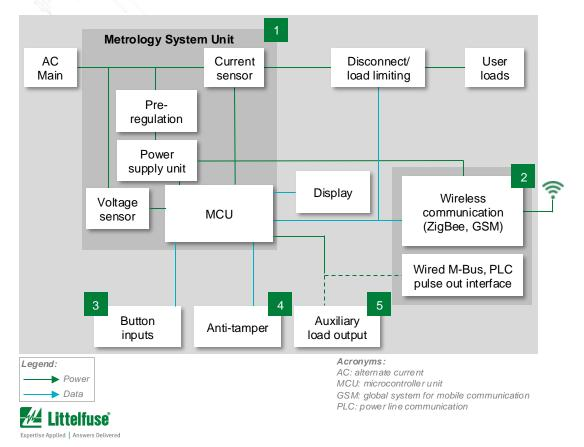




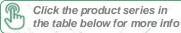
Littelfuse, Inc. © 2023 5



Electricity meter system block diagram



	Technology Product series		
	MOV	<u>Ultra MOV, CIII, TMOV</u>	
	Fuse	<u>215, 514, 835</u>	
	TVS Diode	<u>SMAJ, SMBJ</u>	
	NTC	End-banded Chip	
1	MOSFET / SiC MOSFET	Polar [™] , X2-class /	
	PPTC	<u>TRF600-150</u>	
	Protection IC (eFuse)	LS0502SCD33, LS2406ERQ23	
	MOSFET	X2-class	
	TVS Diode Array	<u>SC1205, SC1210</u>	
	SIDACtor®	<u>SEP0xx</u>	
2	Solid State Relay	PLA192, CPC1394, PLA193, PLA194, CPC1303	
3	Tactile Switch	KSC, KSE, PTS	
	Reed Switch / TMR	59177,MDSR-10./TMR	
4	Detect Switch	SDS, DDS	
5	Solid State Relay	PLA192, CPC1394, CPC1983YE, PLA193, PLA194	
	TVS Diode / MOV	SMCJ / SM7	
		Littelfuse, Inc. © 2023 6	



Benefits of Littelfuse products for electric meters

1	Technology Function in application		nology Function in application Product series Benefits		Features	
	MOV	Protects power unit from voltage transients and lightning	<u>Ultra MOV, CIII, TMOV</u>	Reduces customer qualification time by complying with third- party safety standards such as UL / IEC	High energy absorption capability: 40–530 J (2 ms)	
	Fuse	Protects power stage from overcurrent events	<u>215, 514, 835</u>	Reduces customer qualification time by complying with third- party safety standards such as UL / IEC	Third-party compliance (UL / IEC); low internal resistance; shock safe; vibration resistant	
	TVS Diode	Protects sensitive electronic component from voltage transients	<u>SMAJ, SMBJ</u>	Improves system reliability	1500 W peak pulse capability; compatible with lead-free solder reflow temperature profile	
	NTC	Senses temperature of power semiconductors devices	End-banded Chip	SMD form-factor allows for compact design; non-standard resistance values available	Surface mountable; fast thermal response	
	MOSFET / SIC MOSFET	Provides high-frequency load switching	<u>Polar[™], X2-class</u> /	High power density and low power consumption promotes an efficient design	Dynamic dv/dt rating; low $R_{\text{DS}(\text{ON})}$ and Q_{g} avalanche rate; low package inductance	
	PPTC	Protects power stage from overcurrent events	<u>TRF600-150</u>	Low maintenance; compact form-factor saves space	Resettable overcurrent protection; fast time-to-trip resistance; sorted and matched devices available	
	Protection IC (eFuse)	Provides OCP, OVP, OTP, and reverse current blocking	LS0502SCD33, LS2406ERQ23	High integration with multiple protections in small package	$324V$ operation voltage and 6 A continuous current with $24m\Omega$ Ron	
	MOSFET	Provides switching function in pre-regulation circuit for charging capacitor	X2-class	Robust switching operation, high power density; extremely low thermal dissipation	Ultra-low on-resistance $R_{\text{DS}(\text{ON})}$ and gate charge $Q_g; dv/dt$ ruggedness; low package inductance	
	TVS Diode Array	Protects wired communication interface from user- induced ESD events	<u>SC1205, SC1210</u>	Promotes robust communication channel operation while maintaining high signal integrity	ESD: IEC 61000-4-2, ±30 kV contact, ±30 kV air, EFT: IEC 61000-4-4, 40 A (5/50 ns)	
	SIDACtor®	Protects sensitive electronic components from damage due to lightning surges	<u>SE P0xx</u>	Promotes robust operation of communication channel with minimal impact on signal integrity	Low insertion loss, log-linear capacitance; low clamping voltage	
2	Solid State Relay	Provides isolation of pulse-out signal between MCU and M-Bus or PLC interface	<u>PLA192, CPC1394,</u> <u>PLA193, PLA194,</u> <u>CPC1303</u>	High reliability & electrical isolation; robust design; no EMI/RFI generation	Up to 3750 V _{RMS} input/output isolation; UL/IEC certified; low drive power	
3	Tactile Switch	Switch for triggering display, resetting, etc.	<u>KSC, KSE, PTS</u>	Available in wide range of operating forces; rugged sealing and resistant to corrosion	Ultra-low current consumption; operating life up to 1M cycles	
	Reed Switch	Prevents magnetically induced tampering	<u>59177,MDSR-10. / TMR</u>	Lowest power consumption for longest battery life	Hermetically sealed; magnetically operated contacts	
4	Detect Switch	Detects tampering of the meter casing	<u>SDS, DDS</u>	Compact and reliable tamper detection	Low profile package; available in vertical and horizontal configurations; SMT or through-hole	
5	Solid State Relay	Provides isolation from MCU and load output	PLA192, CPC1394, CPC1983YE, PLA193, PLA194	High reliability and electrical isolation; robust design; no EMI/RFI generation	Up to 3750 V _{RMS} input/output isolation; UL/IEC certified; low drive power	
	Iter Answers Delivered	Protects auxiliary I/O from voltage transients due to overload	<u>SMCJ / SM7</u>	Promotes robust operation maintaining high signal integrity; saves board space	Excellent clamping capability; low incremental surge resistance	

Expertise Applied Answers Delivered

Smart water and gas meter



Expertise Applied Answers Delivered

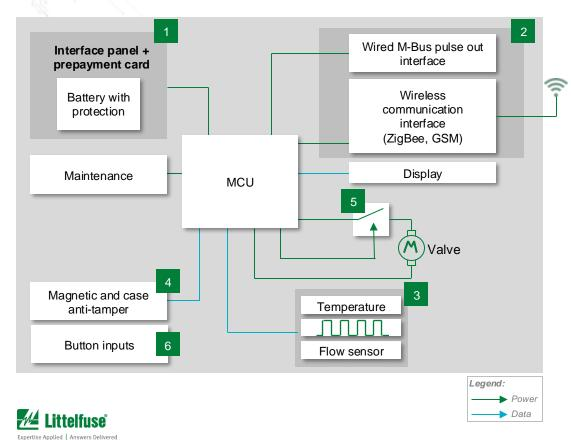




10.1



Gas and water meters share many functional blocks



	Technology Product series		
	Fuse	<u>Atex 259</u> / <u>304, 437</u>	
	PPTC	<u>1812L</u>	
1	Protection IC (eFuse)	LS0502SCD33, LS2406ERQ23	
	TVS Diode	<u>SMBJ, SMCJ</u>	
	TVS Diode Array	<u>SC1205, SC1210</u>	
2	SIDACtor®	Pxxx0SLR	
	Solid State Relay	PLA192, CPC1394, PLA193, PLA194	
3	NTC	MELF style, End-banded Chip, Thermistor assembly	
	Reed Switch	MDSR-10	
	Reed Switch, TMR	<u>59166, MDSM-4, TMR</u>	
4	Detect Switch	SDS, DDS	
5	Solid State Relay	PLA192, CPC1394, CPC1983YE, PLA193, PLA194	
6	Tactile Switch	KSC, KSE, PTS	

Littelfuse, Inc. © 2023 9



Benefits of Littelfuse products for water/gas meters

24	Technology	Function in application	Product series	Benefits	Features	
1	Fuse	Protects power stage from overcurrent events	<u>259,304, 437</u>	Reduces customer qualification time by complying with third-party safety standards such as UL / IEC	Third-party compliance (UL / IEC); low internal resistance	
	PPTC	Protect battery from over current and over temperature events	<u>1812L</u>	Auto resets after fault is removed; allows for compact design	Resettable; low resistance; compact design	
	Protection IC (eFuse)	Provides OCP, OVP, OTP, and reverse current blocking	LS0502SCD33, LS2406ERQ23	High integration with multiple protections in small package	$3\text{-}24$ V Operation voltage and 6 A continuous current with 24 m Ω Ron	
	TVS Diode	Protects sensitive electronic components from voltage transients	<u>SMBJ, SMCJ</u>	Improves system reliability by protecting downstream components by clamping voltage at safe levels during transients on power lines	1500 W peak pulse capability; compatible with lead-free solder reflow temperature profile	
	TVS Diode Array	Protects wired communication interface from user-induced ESD events	<u>SC1205, SC1210</u>	Promotes robust communication channel operation while maintaining high signal integrity	ESD: IEC 61000-4-2, ±30 kV contact, ±30 kV air, EFT: IEC 61000-4-4, 40 A (5/50 ns)	
2	SID AC tor®	Protects sensitive electronic components from damage due to lightning surges	Pxxx0SLR	Promotes robust operation of communication channel with minimal impact on signal integrity	Low insertion loss, log-linear capacitance; combined longitudinal and metallic protection fast clamping; low clamping voltage	
	Solid State Relay	Provides is dation of pulse-out signal between MCU and M-Bus	<u>PLA192, CPC1394,</u> <u>PLA193, PLA194</u>	High reliability and electrical isolation; robust design; no EMI / RFI generation	Up to 3750 V _{RMS} input/output isolation; UL / IEC certified; low drive power	
3	NTC	Sensing temperature of gas or water in specific meters	MELF style, End- banded Chip	SMD form-factor allows for compact design; non- standards resistance values available	Surface mountable; fast thermal response	
	Reed Switch	Sensing flow of gas or water	<u>MDSR-10</u>	Lowest power consumption for longest battery life	Hermetically sealed; magnetically operated contacts	
4	Reed Switch	Detects magnetically induced tampering	<u>59166,59177, MDSM-4</u> <u>TMR</u>	Lowest power consumption for longest battery life	Hermetically sealed; magnetically operated contacts; available overmold for added robustness	
4	Detect Switch	Detects tampering of the meter casing	<u>SDS, DDS</u>	Compact and reliable tamper detection	Low profile package; available in vertical and horizontal configurations; SMT or through-hole	
5	Solid State Relay	Provides isolation from MCU and relief valve motor	<u>PLA192, CPC1394,</u> <u>CPC1983YE, PLA193,</u> <u>PLA194</u>	High reliability & electrical isolation; robust design; no EMI / RFI generation	Up to 3750 V _{RMS} input/output isolation; UL / IEC certified; low drive power	
6	Tactile Switch	Switch for triggering display, resetting, etc.	<u>KSC, KSE, PTS</u>	Available in wide range of operating forces; rugged sealing & resistant to corrosion; very long operating life	Ultra-low current consumption; operating life up to 1 million cycles	



Safety standards for electricity meters

Standard	Title	General scope	Market
UL 2735	5 Safety standard for Electric Utility Meters These requirements cover the electrical safety of electric utility (revenue) meters rated up to 600 V, which measure, monitor, record, transmit, or receive electrical energy generation or consumption information.		United States
ANSI C12.1	Code for Electricity Metering	This Code is a reference for utilities, manufacturers, and regulatory bodies. It establishes acceptable performance criteria for new types of AC watthour meters, describes acceptable in- service performance levels for meters and devices used in revenue metering, and includes information on related subjects such as recommended measurements, installation requirements, test methods, and test schedules.	United States
ANSI/IEEE C62.41.1	Guide on the Surge Environment in Low-Voltage (1000 V and less) AC Power Circuits	Describes the mutual interactions between surge protective devices (SPDs) and power system disturbances.	United States
ANSI/IEEE C62.41.2	Recommended Practice on Characterization of Surges in Low-Voltage (1000 V and Less) AC Power Circuits	Provides guidance on how to assess by testing the effects	United States
IEEE C62.45	IEEE Recommended Practice on Surge Testing for Equipment Connected to Low-Voltage (1000 V and Less) AC Power Circuits	of surges.	United States
UL 2735C	Electric Utility Meters for Canada	Similar to UL 2735.	Canada
CAN3-C17-M84	Alternating-Current Electricity Metering	Applies to the types of meters and associated devices normally used in the measurement of energy, power, or both in the supply and distribution of electricity as a commodity.	Canada



Safety standards for electricity meters (cont'd)

Standard	Title	General scope	Market
EN 62052 Series	Electricity metering equipment – General requirements, tests, and test conditions		
EN 62053 Series	Electricity metering equipment – Particular requirements	Similar to IEC 62053 Series, with the exception of DC (part 41), not yet published by CENELEC.	Europe
IEC 61000-4-2	Electromagnetic compatibility (EMC) – Part 4-2: Testing and measurement techniques – Electrostatic discharge immunity test	This standard is made to check the capability of the equipment to survive repetitive electrical fast transients and bursts	Global
IEC 61000-4-4	Electromagnetic compatibility (EMC) – Part 4-4: Testing and measurement techniques – Electrical fast transient/burst immunity test	Evaluating the immunity of equipment when subjected to electrical fast transient/bursts on supply, signal, control, and earth ports.	Global
IEC 61000-4-5	Electromagnetic compatibility (EMC) – Part 4-5: Testing and measurement techniques – Surge immunity test	Evaluate the immunity of equipment when subjected to surges.	Global
IEC 62052 Series	Electricity metering equipment – General requirements, tests, and test conditions	This part of IEC 62052 covers type tests for electricity metering equipment for indoor and outdoor application and applies to newly manufactured equipment designed to measure the electrical energy on 50–60 Hz networks, with a voltage up to 600 V.	Global
IEC 62053 Series	C 62053 Series Part 21: Static meters for active energy (classes 1 & 2 Part 23: Static meters for reactive energy (classes 2 & Part 23: Static meters for reactive energy (classes 2 & Part 24: Static meters for reactive energy at fundament frequency (classes 0.5 S, 1 S, and 1) Part 41: Static meters for DC energy (classes 0.5 & 1) Part 61: Power consumption and voltage requirements		Global




Safety standards for typical components in smart meters

		Standard	Title	General scope	Market
	Surge protection	UL 1449	Surge Protective Devices	Surge protective devices including MOVs shall comply with the requirements in the Standard for Surge Protection Devices.	United States
	bro	UL 497B	Standard for Safety Protectors for Data Communications and Fire-Alarm Circuits	These requirements apply to TVS Diodes.	United States
±	Over current protection	UL 1434	Themistor-Type Devices	Themistors (PTCs and NTCs) shall comply with Standard for Themistor-Type Devices.	United States
Component		UL 248-1	Standard for Safety Low-Voltage Fuses – Part 1: General Requirements	Fuses shall comply with Standards for fuses.	United States
		UL 248-14	Standard for Low-Voltage Fuses - Part 14: Supplemental Fuses		United States
	Battery	UL 1642	Lithium Batteries	Applicable standards that Li-ion batteries shall comply with.	United States
		UL 2054	Household and Commercial Batteries		United States
		IEC 62281	Safety of Primary and Secondary Lithium Cells and Batteries During Transport		Worldwide



More information can be found at Littelfuse.com

Explore the world of Littelfuse with the electronic eCatalogs (ecatalogs.littelfuse.com)



Local resources supporting our global customers



-1V-

Partner for tomorrow's electronic systems

Broad product portfolio

We are an industrial technology manufacturing company empowering a sustainable, connected, and safer world

Application expertise

Our engineers partner directly with customers to help speed up product design and meet unique needs

Global customer service

Our global customer service team will with you to anticipate your needs and ensure a seamless experience



Compliance & regulatory expertise

We help customers in the design process to account for requirements set by global regulatory authorities

Testing capabilities

We help customers get products to market faster and offer certification testing to global regulatory standards

Global manufacturing

We offer high-quality manufacturing that is committed to the highest quality standards



This document is provided by Littelfuse, Inc. ("Littelfuse") for informational and guideline purposes only. Littelfuse assumes no liability for errors or omissions in this document or for any of the information contained herein. Information is provided on an "as is" and "with all faults" basis for evaluation purposes only. Applications described are for illustrative purposes only, and Littelfuse makes no representation that such applications will be suitable for the customer's specific use without further testing or modification. Littelfuse expressly disclaims all warranties, whether express, implied or statutory, including but not limited to the implied warranties of merchantability and fitness for a particular purpose, and non-infringement. It is the customer's sole responsibility to determine suitability for a particular system or use based on their own performance criteria, conditions, specific application, compatibility with other parts, and environmental conditions. Customers must independently provide appropriate design and operating safeguards to minimize any risks associated with their applications and products. Read complete Disclaimer Notice at <u>littelfuse.com/disclaimer-electronics</u>.



Expertise Applied Answers Delivered

Littelfuse.com